

IFS Uniform Kit Ordering Process

This lesson shows how to order the annual student kit allocation and then order the items/components of that kit as needed throughout the year.

ORDERING ITEMS / COMPONENTS FROM YOUR KIT ALLOCATION

As needed throughout the year, you can visit the relevant product pages to choose your sizes and order items from your kit. Your store credit coupons will be visible on the Cart and Checkout pages to redeem your credit.

Login to your account (if not logged in)



When you are not logged in, you will see a Login/My Account button on any shop page This button will be in the top right for larger screens or down the page on small screens, depending on the device you are using to access the website.

You will login on this page:/https://www.internationalfootballschool.com/my-account/

Navigate to the Student/Staff Kits page

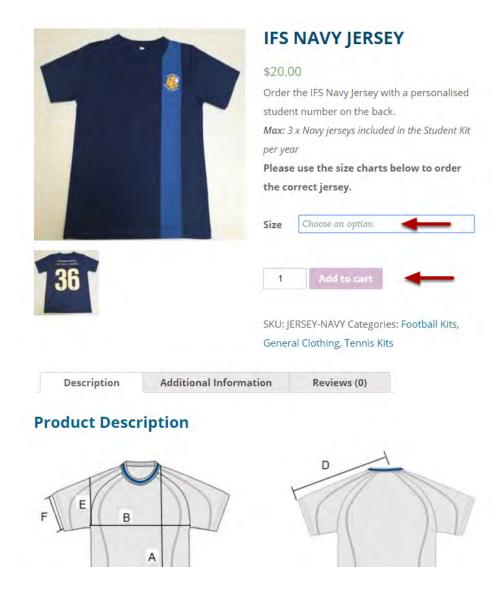
All Kits - Shop > Clothing & Student Staff Kits > Student / Staff Kits > Choose your kit

http://www.internationalfootballschool.com/product-category/clothing-student-staff-kits/s

Visit the relevant product pages for the items in your kit



Choose your item, choose your size using the charts provided and Add to Cart



Find the size you need using the charts in the Product Description at the bottom Select the size from the dropdown at the top Press the Add to Cart button

You will be redirected to the cart page to Review your order



Click on the relevant coupon code to apply your store credit to your order

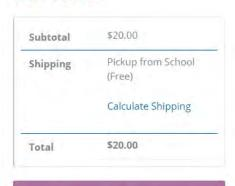
CART



Available Coupons (Click on the coupon to use it)



Cart Totals

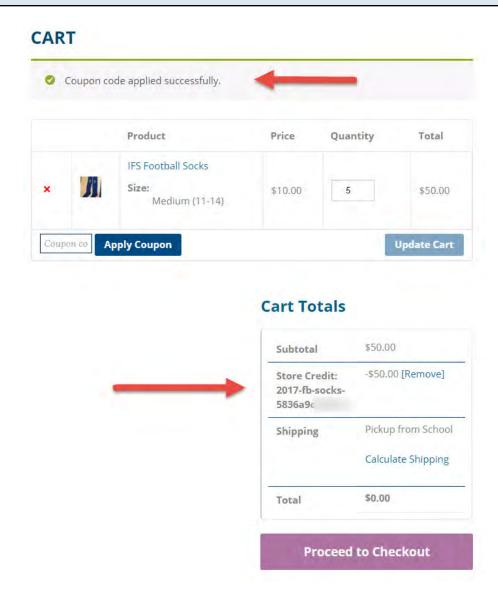


Proceed to Checkout

Available coupons will be shown below the cart Click the coupon (or coupons) that relate to the product in your cart Your discount will be shown in the Cart Totals section (see next step)



Confirm your coupon discount has applied successfully



After clicking a coupon code, you will see two spinning dots while it is applied.

Once successful, you will see a confirmation message above the cart and the discount applied in the Cart Totals section

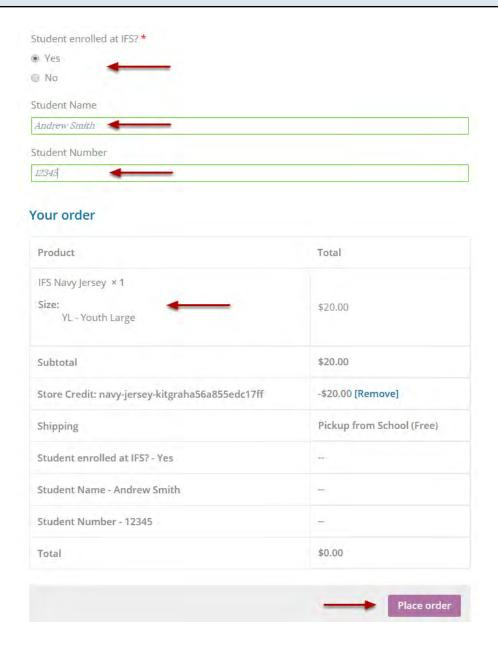
Add more items from your kit to your order OR Proceed to Checkout to complete your order

Repeat the steps above to add more items to your cart and apply the relevant store credit coupon on the Cart page

When finished, Press the Proceed to Checkout button



Checkout page: fill in the student details, review your items and Place your Order



Mark Student enrolled at IFS? to YES
Fill in Student name and number in the fields that appear
Review your order
Press the Place Order button to complete